2024 Housing Monitoring Update

The State of the Region's Housing





We are leaders in the region to realize equity for all. Diversity, racial equity and inclusion are integrated into how we carry out all our work.

psrc.org/equity

Background



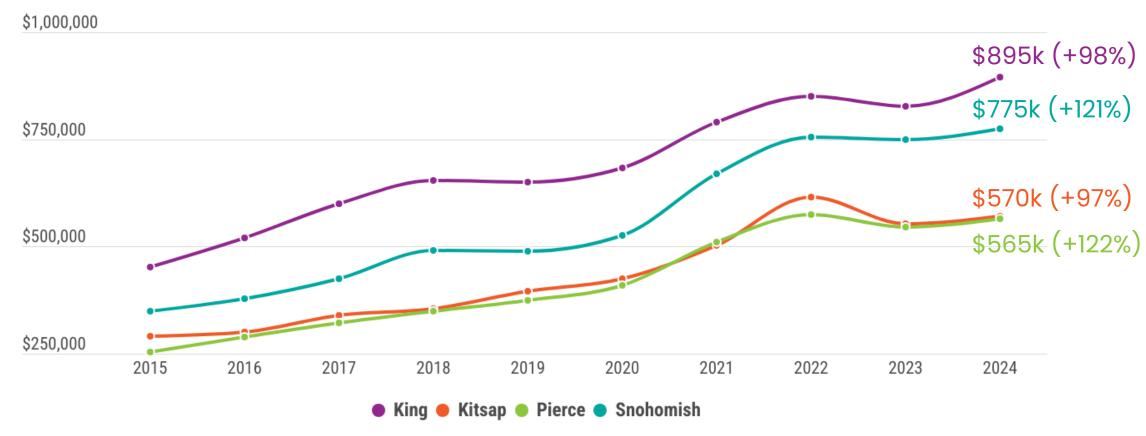
The <u>Regional Housing Strategy</u> was adopted by the Executive Board in February 2022.

PSRC will deliver an annual update to cities, counties, and other stakeholders as they implement the strategy, and provide resources and support for the 2024 local comprehensive plan update.

This presentation continues that work, monitoring and presenting the state of the region's housing landscape.

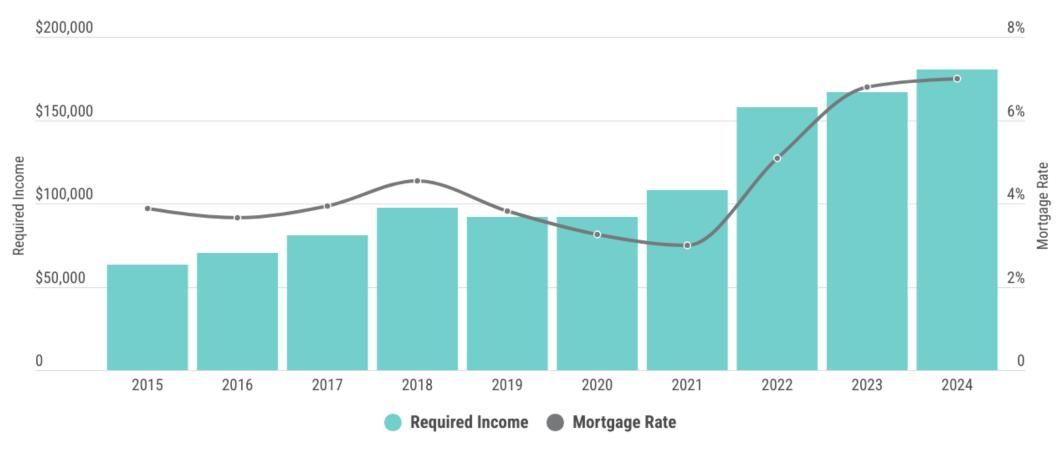


Typical home values have increased significantly, with prices highest in King and Snohomish counties





Income required to purchase the typically priced home hit an all-time high





What types of workers could afford the region's typically priced home?

In 2015

Mail carriers, bus mechanics, teachers, social workers, graphic designers



who earned

\$60,000

Approximately 2 in 5 workers

In 2020

Professors, skilled tradespeople, firefighters, dental hygienists, nurses







who earned

\$90,000

Approximately 1 in 5 workers

In 2023

Doctors, lawyers, managers, finance/technology professionals







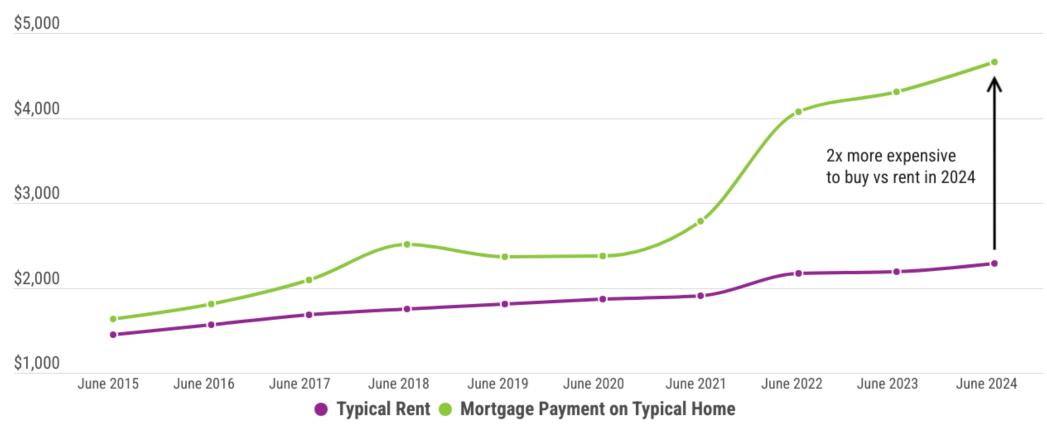
who earned

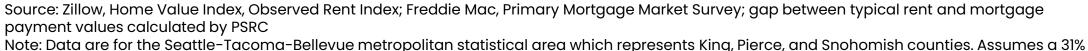
\$167,000

Approximately 1 in 25 of workers



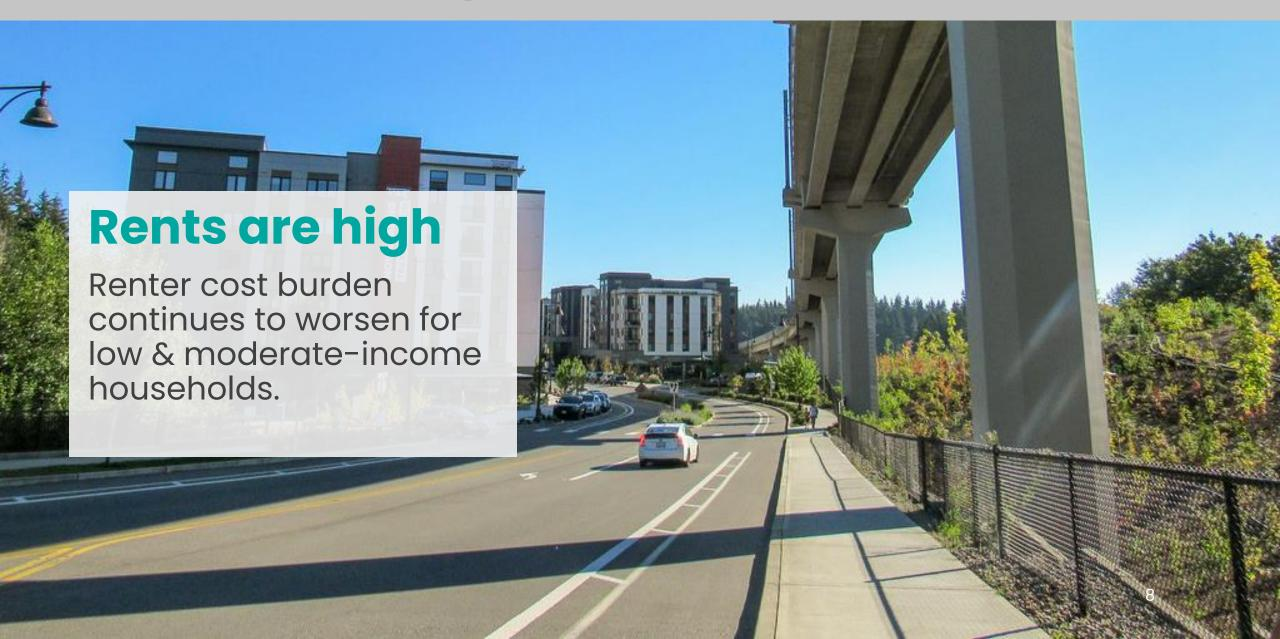
Today, it's 2x more expensive to buy than to rent, placing greater pressure on an already heated rental market.



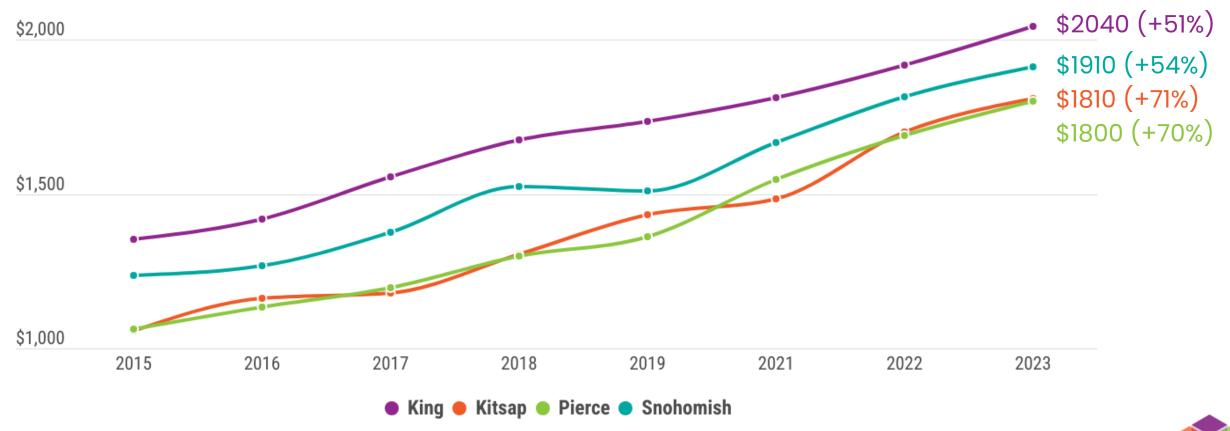


debt-to-income ratio, 30-year fixed rate mortgage, 20% down payment, 1% property tax, and 0.35% property insurance rate.





Rents have risen significantly across the region, with the largest percentage jump in Kitsap and Pierce counties

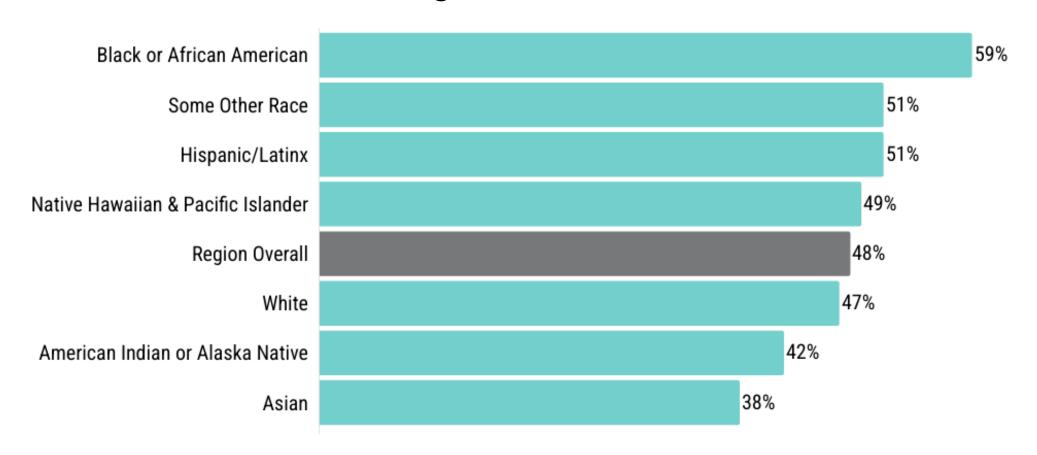




Renter cost burden continues to worsen for low & even moderate-income households.

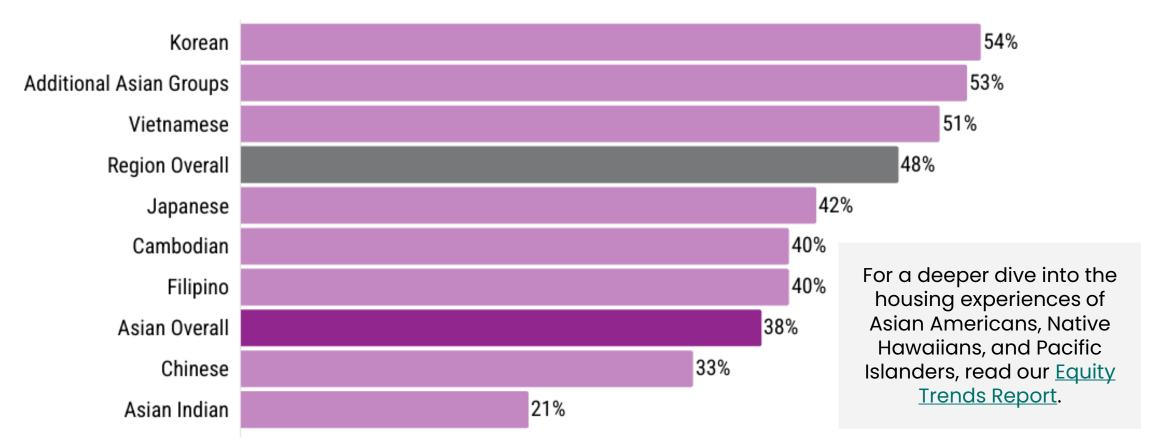


Disparities across race & ethnicity persist. Renter cost burden is higher for communities of color.





Among Asian subpopulations, renter cost burden varies widely.



Affordability - Homelessness

20,000+ people living without proper shelter in the region

King County

16,000+

Kitsap County

500+

Pierce County

2,600+

Snohomish County

1,100+

These data are **assumed to be an undercount**. Homelessness has many drivers, but a lack of housing affordable to most residents will only worsen the crisis.

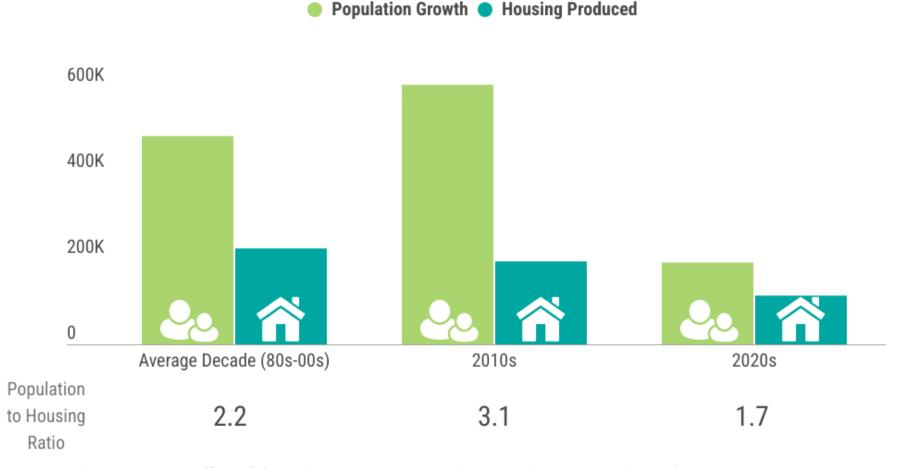


Our Region Continues to Grow



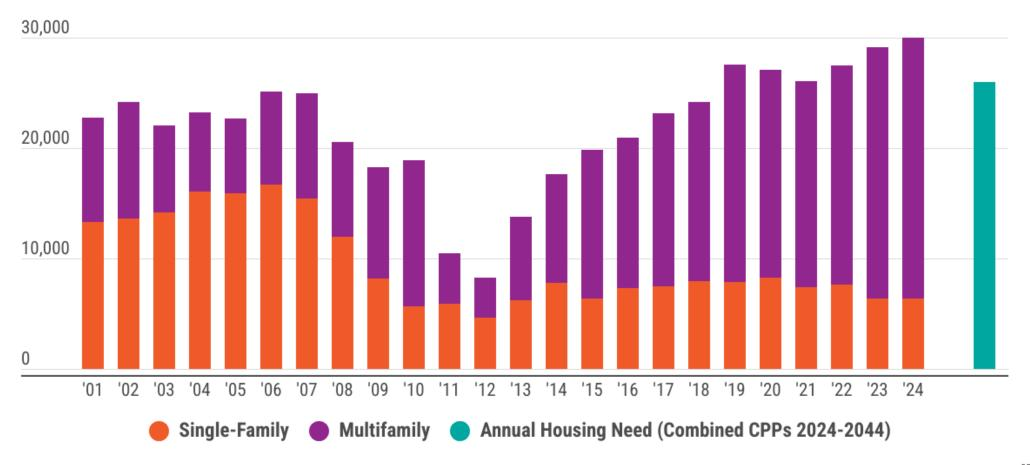
Our Region Continues to Grow

The region underbuilt housing in the 2010s given its population growth. We're starting to address this shortage, but more is needed.



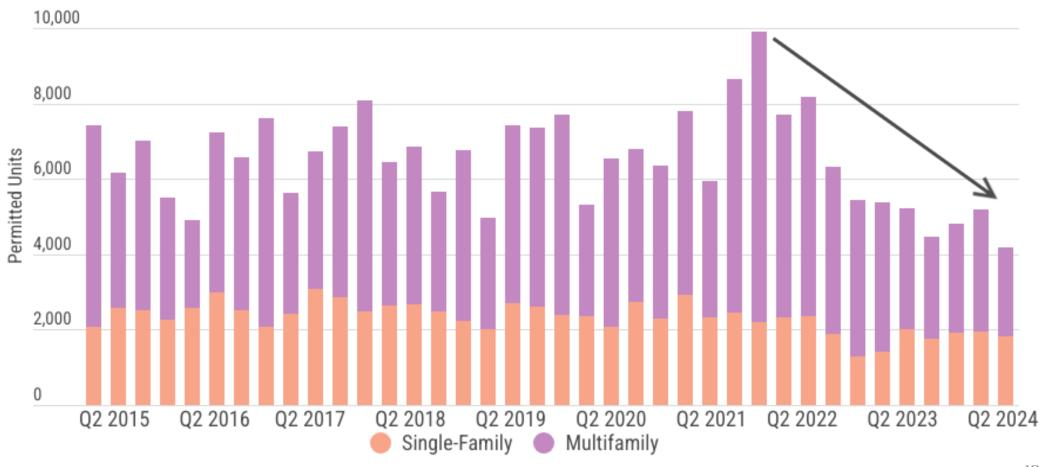


Annual housing production is at an all-time high, helping to address the housing shortage





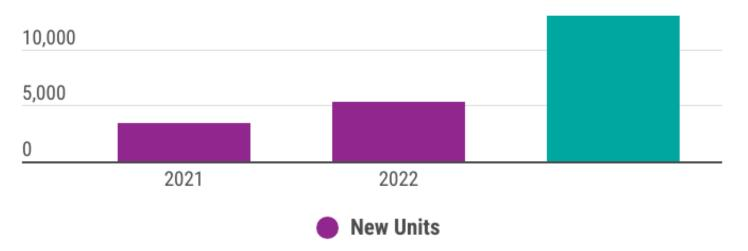
Unfortunately, looking upstream, permitted multifamily units are on the decline





In **2022, the region produced 5,000+ units** of income-restricted housing. However, to meet the region's goals, 15,000 units will be needed annually (<80% AMI).

	King	Kitsap	Pierce	Snohomish	Total
Total	68,210	3,630	9,950	14,810	96,600
New in 2022	4,490	70	180	600	5,340



Annual Housing Need (<80% AMI, Combined CPPs 2024-2044)



Local Progress



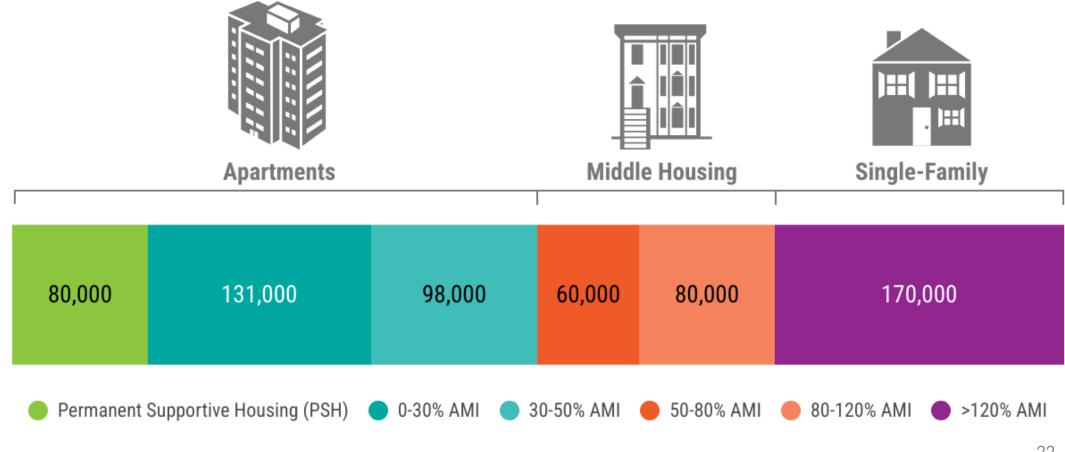
Local Progress – Comprehensive Plan Updates

- Planning for housing at all income levels
- Allowing various types of "middle housing"
- Addressing barriers to housing development (see <u>Adequate Provisions</u> guidance, via Department of Commerce)



Local Progress – Housing Targets

Regionwide, jurisdictions are planning for 620,000+ new housing units and 77,000+ emergency housing beds by 2044



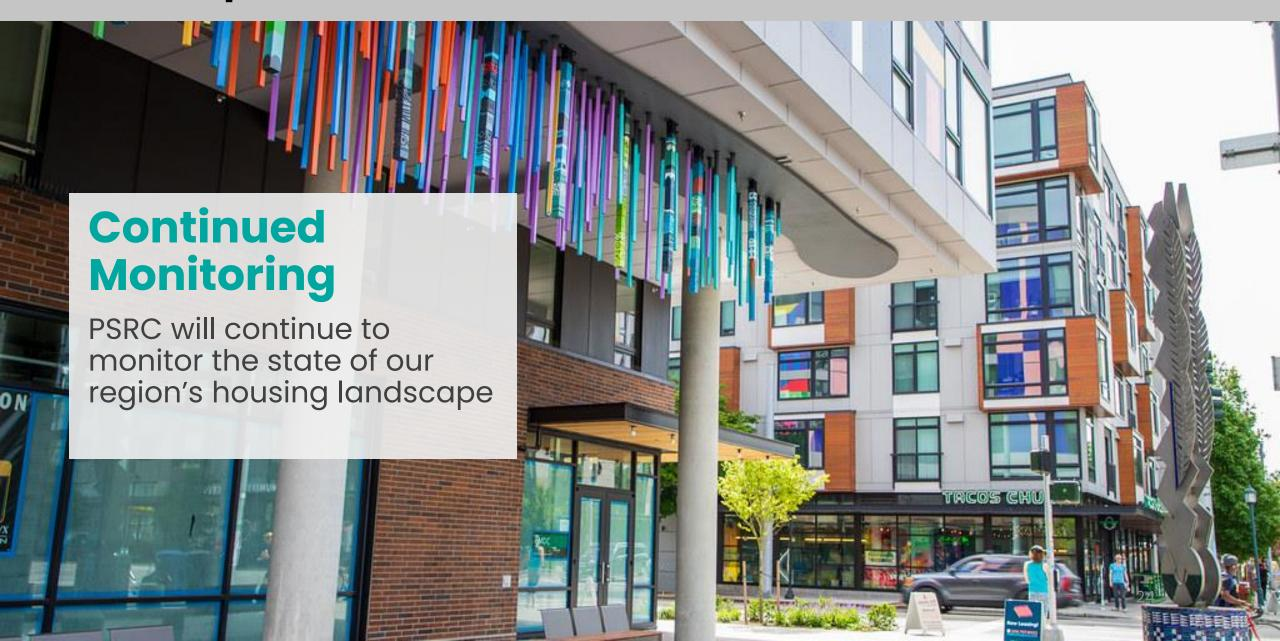


Continued Implementation

- Adopt and implement programs to support housing
- Resources are available:
 - Housing Innovations Program (HIP)
 - Housing
 Opportunities by
 Place (HOP)
 - Guidance for <u>STEP</u>
 Housing, via
 Department of
 Commerce



Next Steps



Next Steps

- PSRC will provide annual updates on housing monitoring efforts
- PSRC will survey cities and counties for the <u>Housing</u> <u>Incentives and Tools</u> <u>Survey (HITS)</u> in 2025 – stay tuned!

